





NODOLINI SPRINKLERS is proud to present its range of **Dust Suppression sprinklers**, specifically designed to suppress dust.

Our ongoing research and experience during over forty years of business has made it possible to achieve the best performance with engineered solutions.

The range with trajectory 43° is normally used for stockpiles.

All **Dust Suppression** models feature protected moving parts so they are able to work under heavy duty conditions as in silica sand dust control.

The strong construction allows to work with high pressures (1500 kPa -15 Atm.) and a turbine system without vibrations.

A plastic powder coated finish is provided as standard to protect exposed parts.

For aggressive liquids and environments, we recommend using the sprinklers of the C.W. range.















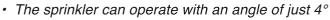


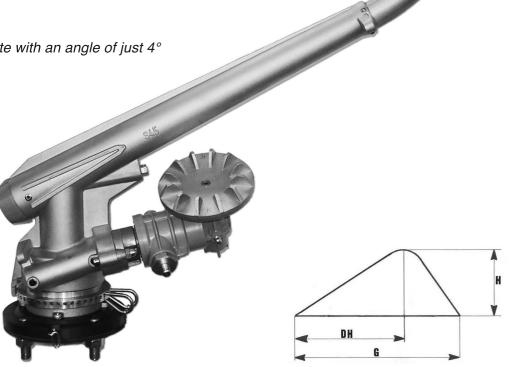


S45 - 43° DUST SUPPRESSION

Thread connection 2" BSPF or Flange PN6 DN50 Flange ANSI-DIN (ANSI 2" DIN 50 mm)

- · Turbine Sprinkler
- · Concial pipe: high performances
- · Perfect functioning on steep terrain
- No vibrations
- No break





* DH = Distanza tra irrigatore e apogeo

Distance from sprinkler to apogee

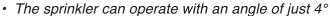
Nozzle ø mm	<i>Pressure</i> Atm.	<i>Discharge</i> l/h	Lenght of jet G m	Apogee H m	Distance DH* m
12	2,0 - 3,0 - 4,0	134 - 164 - 190	24 - 29 - 31	8,5 - 9,5 - 10,5	14 - 17 - 18,5
14	2,0 - 3,0 - 4,0	183 - 224 - 258	26 - 32 - 34	9 - 10 - 11	15 - 18 - 20
16	3,0 - 4,0 - 5,0	292 - 337 - 377	33 - 37 - 39	10,5 - 11,5 - 13	19,5 - 21 - 22,5
18	3,0 - 4,0 - 5,0	370 - 427 - 477	34 - 37 - 42	11 - 12,5 - 14	20 - 23 - 25
20	3,0 - 4,0 - 5,0	456 - 527 - 590	36 - 41 - 46	11,5 - 13,5 - 15	22 - 23,5 - 26,5
22	4,0 - 5,0 - 6,0	638 - 713 - 780	42 - 47 - 49	14 - 15,5 - 17	24,5 - 27,5 - 29,5
24	4,0 - 5,0 - 6,0	730 - 817 - 895	43 - 48 - 52	14,5 - 16,5 - 18	25,5 - 28,5 - 30,5

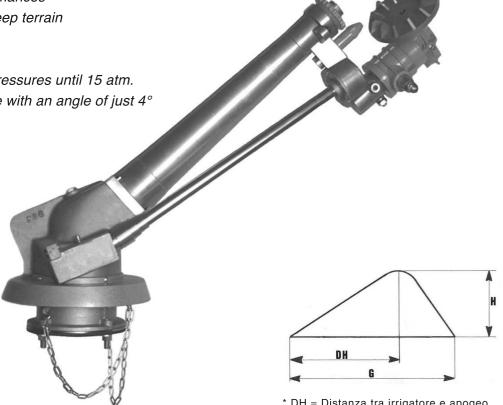


S60 - 43° DUST SUPPRESSION

Nodolini flange connection Female thread connection 2" ½ BSP Female thread connection 2" BSP

- · Turbine Sprinkler
- · Concial pipe: high performances
- · Perfect functioning on steep terrain
- No vibrations
- No break
- Strong construction for pressures until 15 atm.





* DH = Distanza tra irrigatore e apogeo

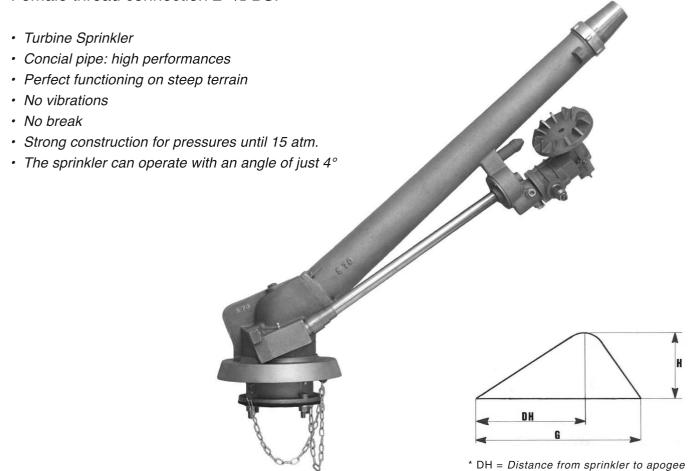
Distance from sprinkler to apogee

<i>Nozzle</i> ø mm	<i>Pressure</i> Atm.	<i>Discharge</i> I/h	Lenght of jet G m	<i>Apogee H</i> m	<i>Distance DH*</i> m
20	3,0 - 4,0 - 5,0	440 - 506 - 566	37 - 41 - 44	11 - 14 - 17	22 - 26 - 29
22	3,0 - 4,0 - 5,0	530 - 612 - 684	38 - 42 - 45	12 - 15 - 18	23 - 27 - 30
24	4,0 - 5,0 - 6,0	729 - 816 - 895	44 - 48 - 51	16.5 - 18 - 20	28 - 32 - 36
26	4,0 - 5,0 - 6,0	857 - 957 - 1050	46 - 50 - 52	16.5 - 18.5 - 20.5	30 - 33 - 36
28	4,0 - 5,0 - 6,0	994 - 1110 - 1220	48 - 51 - 54	17 - 19 - 21.5	31 - 34 - 37
30	5,0 - 6,0 - 7,0	1273 - 1394 - 1513	3 55 - 62 - 64	21 - 23 - 25	39 - 43 - 45



S70 - 43° DUST SUPPRESSION

Nodolini flange connection Big flange connection (Euroflange) Female thread connection 2" ½ BSP




<i>Nozzle</i> ø mm	<i>Pressure</i> Atm.	<i>Discharge</i> I/h	Lenght of jet G m	<i>Apogee H</i> m	<i>Distance DH*</i> m
26	4,0 - 5,0 - 6,0	860 - 957 - 1060	47 - 51 - 53	17 - 19 - 21	31 - 35 - 37
28	4,0 - 5,0 - 6,0	997 - 1110 - 1225	49 - 54 - 57	18 - 22 - 25	32 - 38 - 40
30	5,0 - 6,0 - 7,0	1273 - 1394 - 1520	56 - 57 - 58	21 - 24 - 26	39 - 40 - 41
32	5,0 - 6,0 - 7,0	1475 - 1587 - 1735	61 - 63 - 66	22 - 25 - 27	40 - 42 - 43
34	5,0 - 6,0 - 7,0	1645 - 1792 - 1935	62 - 64 - 67	23 - 25.5 - 27.5	41 - 43 - 44
36	6,0 - 7,0 - 8,0	2008 - 2169 - 2316	6 68 - 71 - 73	25 - 29.5 - 34	48 - 50 - 53



S80 SUPER - 43° DUST SUPPRESSION

Nodolini flange connection DN100 PN16 EN1092-1 flange connection Euroflange 4"



Nozzle ø mm	<i>Pressure</i> Atm.	<i>Discharge</i> I/h	Lenght of jet G m	Apogee H m	Distance DH* m
26	4,0 - 5,0 - 6,0	860 - 957 - 1060	47 - 52 - 54	17 - 19,5 - 21	31 - 36 - 38
28	4,0 - 5,0 - 6,0	997 - 1110 - 1225	49 - 55 - 58	18 - 22 - 25	32 - 39 - 41
30	5,0 - 6,0 - 7,0	1273 - 1394 - 1520	56 - 59 - 61	21 - 24 - 26	39 - 41 - 43
32	5,0 - 6,0 - 7,0	1475 - 1587 - 1735	61 - 63 - 67	22 - 25 - 27	40 - 42 - 44
34	5,0 - 6,0 - 7,0	1645 - 1792 - 1935	62 - 64 - 69	23 - 25,5 - 28	41 - 43 - 46
36	6,0 - 7,0 - 8,0	2008 - 2169 - 2316	68 - 71 - 74	25 - 29,5 - 33	46 - 48 - 51
38	7,0 - 8,0 - 9,0	2418 - 2585 - 2742	2 73 - 77 - 80	31 - 34 - 36	51 - 54 - 56





NODOLINI SPRINKLERS is proud to present its range of **C.W. sprinklers**.

These sprinklers have been designed for CORROSIVE WATERS and CORROSIVE ENVIRONMENTS: they are normally used with seawater for dust suppression at ports, with waste-waters for dust suppression at stockpiles, as well as in the mining sector.

Mechanical parts are internal and protected against any possible chemical aggression.

Aluminium parts are treated with anodic oxidation, plastic coating and cataphoresis.

All the screws, nuts, washers and pins are made of stainless-steel AISI 304 / 316.

Sprinklers can be used with HIGH PRESSURES (1500 kPa - 15 atm) and a turbine system without vibrations.

A conical pipe ensures high performance.

The sprinkler can operate with a minimum angle of just 4°.

Stainless steel nozzles are available on request.

WORKING CONDITIONS:

- seawater (extreme conditions): Electric conductivity SMEWW 2510 B µS/cm = 50000
- waters loaded with salts, industrial water: Electric conductivity SMEWW 2510 B μS/cm = 10000
- acid waters loaded with salts (vinasse) pH = 3: Electric conductivity SMEWW 2510 B µS/cm = 6500
- waste-water = different work situations
- acid liquids pH = 2 2,5
- with basic liquids we have many fewer problems.

SMEWW = Standard Methods for the Examination of Water and Wastewater

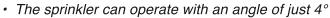
μS/cm = micro-siemens per centimeter (unit of measurement)

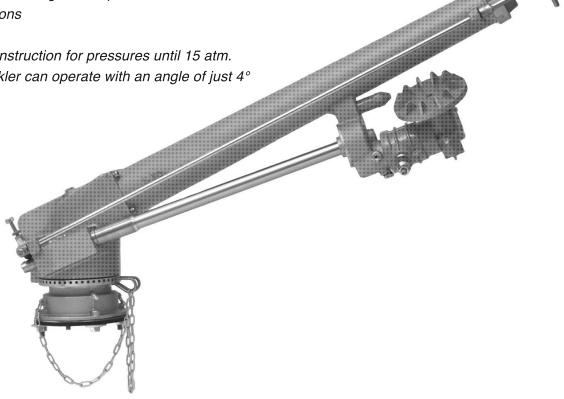


S70 - 25° C.W.

Nodolini flange connection Big flange connection (Euroflange) Female thread connection 2" ½ BSP

- · Turbine Sprinkler
- · Concial pipe: high performances
- · Perfect functioning on steep terrain
- No vibrations
- No break
- Strong construction for pressures until 15 atm.





Long range turbine irrigator designed to obtain maximum output with medium power systems.


Nozzle Ø mm	Pressure atm.	Discharge I/min	Lenght of jet m
24	4,0 - 5,0 - 6,0	729 - 815 - 893	45 - 52 - 55
26	4,0 - 5,0 - 6,0	856 - 957 - 1048	47 - 53 - 57
28	4,0 - 5,0 - 6,0	992 - 1109 - 1215	49 - 54 - 59
30	5,0 - 6,0 - 7,0	1272 - 1393 - 1505	55 - 61 - 63
32	5,0 - 6,0 - 7,0	1449 - 1587 - 1714	57 - 63 - 66
34	6,0 - 7,0 - 8,0	1792 - 1935 - 2069	64 - 67 - 69
36	6,0 - 7,0 - 8,0	2009 - 2170 - 2320	65 - 69 - 71
38	7,0 - 8,0 - 9,0	2418 - 2585 - 2742	71 - 73 - 75



48 - 50 - 53

S70 - 43° DUST SUPPRESSION C.W.

Nodolini flange connection Big flange connection (Euroflange) Female thread connection 2" 1/2 BSP



Lenght of jet G Distance DH* Nozzle Pressure Discharge Apogee H Ømm atm. I/min 31 - 35 - 37 26 4,0 - 5,0 - 6,0 860 - 957 - 1060 47 - 51 - 53 17 - 19 - 21 28 4,0 - 5,0 - 6,0 997 - 1110 - 1225 49 - 54 - 57 18 - 22 - 25 32 - 38 - 40 30 5,0 - 6,0 - 7,0 1237 - 1394 - 1520 56 - 57 - 58 21 - 24 - 26 39 - 40 - 41 40 - 42 - 43 32 5,0 - 6,0 - 7,0 1475 - 1587 - 1735 61 - 63 - 66 22 - 25 - 27 34 5,0 - 6,0 - 7,0 1645 - 1792 - 1935 62 - 64 - 67 23 - 25,5 - 27,5 41 - 43 - 44 25 - 29,5 - 34

68 - 71 - 73

2008 - 2169 - 2316

6.0 - 7.0 - 8.0The technical characteristics are indicative and not binding

36

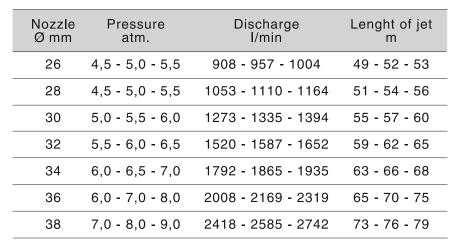


S80 DUST SUPPRESSION C.W.

Nodolini flange connection Euroflange 4"

- · Turbine Sprinkler
- · Concial pipe: high performances
- · Perfect functioning on steep terrain
- No vibrations
- No break
- · Strong construction for pressures until 15 atm.







S80 SUPER DUST SUPPRESSION C.W.

Nodolini flange connection Euroflange 4"

- · Turbine Sprinkler
- · Concial pipe: high performances
- · Perfect functioning on steep terrain
- No vibrations
- No break



Nozzle Ø mm	Pressure atm.	Discharge I/min	Lenght of jet m
30	5,0 - 5,5 - 6,0	1273 - 1335 - 1394	56 - 60 - 62
32	6,0 - 6,5 - 7,0	1587 - 1652 - 1714	61 - 65 - 68
34	6,0 - 6,5 - 7,0	1792 - 1865 - 1935	63 - 66 - 70
36	7,0 - 8,0 - 9,0	2169 - 2319 - 2460	71 - 74 - 80
38	7,0 - 8,0 - 9,0	2418 - 2585 - 2742	73 - 78 - 83
40	8,0 - 9,0 - 10,0	2864 - 3038 - 3203	81 - 86 - 90
42	8,0 - 9,0 - 10,0	3120 - 3310 - 3490	83 - 89 - 93
44	9,0 - 10,0 - 11,0	3630 - 3830 - 4050	92 - 95 - 99



S80 SUPER PLUS DUST SUPPRESSION C.W.

Nodolini flange connection Euroflange 4"

- · Turbine Sprinkler
- · Concial pipe: high performances
- · Perfect functioning on steep terrain
- No vibrations
- No break

· Strong construction for pressures until 15 atm. The sprinkler can operate with an angle of just 4° Sprinkler designed to work under extreme conditions. It resists very acid ph liquids and concentrated salt solutions,


Nozzle Ø mm	Pressure atm.	Discharge I/min	Lenght of jet m
30	5,0 - 5,5 - 6,0	1273 - 1335 - 1394	56 - 60 - 62
32	6,0 - 6,5 - 7,0	1587 - 1652 - 1714	61 - 65 - 68
34	6,0 - 6,5 - 7,0	1792 - 1865 - 1935	63 - 66 - 70
36	7,0 - 8,0 - 9,0	2169 - 2319 - 2460	71 - 74 - 80
38	7,0 - 8,0 - 9,0	2418 - 2585 - 2742	73 - 78 - 83
40	8,0 - 9,0 - 10,0	2864 - 3038 - 3203	81 - 86 - 90
42	8,0 - 9,0 - 10,0	3120 - 3310 - 3490	83 - 89 - 93
44	9,0 - 10,0 - 11,0	3630 - 3830 - 4050	92 - 95 - 99

particularly chlorides.



S80 SUPER - 43° DUST SUPPRESSION C.W.

Nodolini flange connection Euroflange 4"




Nozzle ø mm	<i>Pressure</i> Atm.	<i>Discharge</i> I/h	Lenght of jet G m	Apogee H m	Distance DH* m
26	4,0 - 5,0 - 6,0	860 - 957 - 1060	47 - 52 - 54	17 - 19,5 - 21	31 - 36 - 38
28	4,0 - 5,0 - 6,0	997 - 1110 - 1225	49 - 55 - 58	18 - 22 - 25	32 - 39 - 41
30	5,0 - 6,0 - 7,0	1273 - 1394 - 1520	56 - 59 - 61	21 - 24 - 26	39 - 41 - 43
32	5,0 - 6,0 - 7,0	1475 - 1587 - 1735	61 - 63 - 67	22 - 25 - 27	40 - 42 - 44
34	5,0 - 6,0 - 7,0	1645 - 1792 - 1935	62 - 64 - 69	23 - 25,5 - 28	41 - 43 - 46
36	6,0 - 7,0 - 8,0	2008 - 2169 - 2316	68 - 71 - 74	25 - 29,5 - 33	46 - 48 - 51
38	7,0 - 8,0 - 9,0	2418 - 2585 - 2742	2 73 - 77 - 80	31 - 34 - 36	51 - 54 - 56



S80 SUPER PLUS - 43° DUST SUPPRESSION C.W.

Nodolini flange connection Euroflange 4"



26	4,0 - 5,0 - 6,0	860 - 957 - 1060	47 - 52 - 54	17 - 19,5 - 21	31 - 36 - 38
28	4,0 - 5,0 - 6,0	997 - 1110 - 1225	49 - 55 - 58	18 - 22 - 25	32 - 39 - 41
30	5,0 - 6,0 - 7,0	1273 - 1394 - 1520	56 - 59 - 61	21 - 24 - 26	39 - 41 - 43
32	5,0 - 6,0 - 7,0	1475 - 1587 - 1735	61 - 63 - 67	22 - 25 - 27	40 - 42 - 44
34	5,0 - 6,0 - 7,0	1645 - 1792 - 1935	62 - 64 - 69	23 - 25,5 - 28	41 - 43 - 46
36	6,0 - 7,0 - 8,0	2008 - 2169 - 2316	68 - 71 - 74	25 - 29,5 - 33	46 - 48 - 51
38	7,0 - 8,0 - 9,0	2418 - 2585 - 2742	73 - 77 - 80	31 - 34 - 36	51 - 54 - 56



Via C. lotti, 55 - 42045 Luzzara (RE) - Italy Tel. +39 0522 977491 - Fax +39 0522 977491 info@nodolini.com - www.nodolini.com